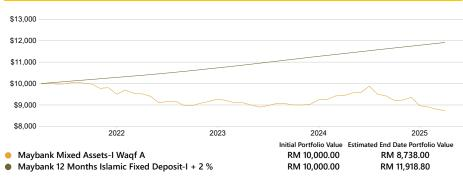
All data as at 2025-04-30 Asset Codes: MYU0100A1524

INVESTMENT OBJECTIVE AND STRATEGY

The Fund aims to primarily provide income and possible capital growth over medium to long term by investing in a portfolio of sukuk, Shariah-compliant equities and/or Islamic collective investment schemes and channel a portion of the income for waqf purposes. The Fund seeks to achieve its investment objective by investing between 30% to 70% of its NAV in MYR-denominated sukuk and between 30% to 70% of its NAV in Shariah-compliant equities and Shariah-compliant equity-related securities. Shariah-compliant equity-related securities here include Shariah-compliant warrants, rights issues, Shariah-compliant American Depositary Receipts.

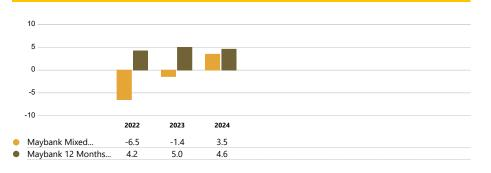
GROWTH OF \$10,000 INVESTMENT



ANNUAL COMPOUND RETURNS



CALENDAR YEAR RETURNS





FUND DETAILS

| Asset Type | Mixed Assets - Balanced |
|--|-----------------------------------|
| Lipper Classification | Mixed Asset MYR Bal - Malaysia |
| Inception Date | 2021-05-03 |
| Fund Base Currency | Malaysian Ringgit |
| Total Net Asset Value Base Currency (All Share Classes) | RM 450,675.03 |
| Share Class Currency | Malaysian Ringgit |
| Share Class Size | RM 450,675.03 |
| NAV (All data as at 2025-04-30) | RM 0.44 |
| Net Expense Ratio (All data as at 2024-05-31) | 7.23% |
| Minimum Initial Investment | RM 100.00 |
| ISIN | MYU0100A1524 |
| Bloomberg Ticker | MAMAWMM MK |

LIPPER LEADERS (OVERALL)*



Highest = $5 \cdot 4 \cdot 3 \cdot 2 \cdot 1$ = Lowest

* Lipper Leaders (Overall) - All Ratings as of 2025-04-30 - Ratings for Total Return reflect funds' historical total return performance relative to peers. Ratings for Consistent Return reflect funds' historical risk-adjusted returns relative to peers. Lipper ratings for Preservation are relative, rather than absolute. Ratings for Tax Efficiency reflect funds' historical ability to postpone taxable distributions. Ratings for Expense reflect funds' expense minimization relative to peers. Lipper Leader ratings DO NOT take into account the effects of sales charges. Ratings are based on an equalweighted average of percentile ranks for each measure over 3-, 5-, and 10year periods (if applicable). For more information please see the Disclaimer Page.

FUND MANAGEMENT

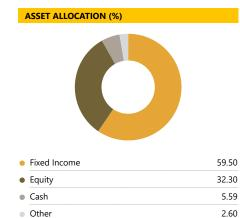
| Fund Management Comp | Jany |
|----------------------|---|
| Name | Maybank Asset Management Sdn Bhd |
| Address | Level 12, Tower C, Dataran Maybank 1 Jalan Maarof KUALA LUMPUR 59000 |
| Telephone | +603-22977888 |
| Website | https://www.maybank-am.com.my/ |
| Advisor Information | |
| Investment Advisor | N/A |
| External Investment | Maybank Islamic Asset |
| Manager | Management Sdn Bhd |

Page 1 of 4

All data as at 2025-04-30



Asset Management



| TOP 10 HOLDINGS (%) | |
|---|-------|
| Besraya (M) Sdn Bhd 5.36% 28-JUL-2028 | 11.60 |
| Celcomdigi Telecommunications Sdn Bhd 3.85% 27-JUN-2029 | 11.18 |
| DRB-HICOM Bhd 5.05% 06-AUG-2031 | 9.39 |
| Small Medium Enterprise Development Bank Malaysia Bhd 3.1% 31-JUL-2026 | 8.80 |
| Tenaga Nasional Bhd 4.98% 27-AUG-2038 | 4.95 |
| MarketAxess Europe Ltd 5.32% 30-JUN-2031 | 4.59 |
| Bank Pembangunan Malaysia Bhd 4.05% 06-JUN-2031 | 4.52 |
| Azrb Capital Sdn Bhd 5% 24-DEC-2026 | 4.46 |
| Gamuda Bhd ORD | 4.15 |
| Tenaga Nasional Bhd | 3.08 |
| | |

All data as at 2025-04-30



Asset Management

EQUITY SECTOR BREAKDOWN (%)

| Financial | 13.32 |
|----------------------------|-------|
| Transportation and Storage | 11.60 |
| Communications Services | 11.18 |
| Energy and Utilities | 9.55 |
| Consumer Discretionary | 9.39 |
| Real Estate | 4.46 |

| INCOME DISTRIBUTION HISTORY | | | |
|-----------------------------|-------------|-----------|-----------------|
| Date | Gross (sen) | Yield (%) | Total yield (%) |
| N/A | | | |

| CREDIT RATINGS | AS AT 2025-04-30 | |
|----------------|------------------|--|
| AAA | 29.50 | |
| AA | 20.70 | |
| А | 9.40 | |

All data as at 2025-04-30



Disclosures

The yield of the distributions are calculated based on the total dividend payout/ex-distribution NAV.

A Volatility Factor (VF) has been provided by Lipper. The VF means there is a possibility for the fund in generating an upside return or downside return around this VF. The Volatility Class (VC) is assigned by Lipper based on quintile ranks of VF for qualified funds. VF is subject to monthly revision and VC will be revised every six months. The fund's portfolio may have changed since this date and there is no guarantee that the fund will continue to have the same VF or VC in the future. Presently, only funds launched in the market for at least 36 months will display the VF and its VC.

| | Volatility Class | Volatility Banding |
|----|------------------|--|
| 47 | Very Low | $0 \leq$ Volatility Factor ≤ 4.73 |
| | Low | 4.73 < Volatility Factor ≤ 9.185 |
| | Moderate | 9.185 < Volatility Factor \leq 11.98 |
| | High | 11.98 < Volatility Factor ≤ |
| | Very High | Volatility Factor more than 16.345 |

The term "Maybank AM" used herein refers to Maybank Asset Management. This Fund Fact Sheet ("FFS") is for informational purpose only. You should seek your own financial advice from a licensed adviser before investing in this Fund. Maybank AM does not make any representations or warranties of any kind express or implied, about the completeness, accuracy, reliability, suitability or availability with respect to the information contained herein.

Investors are advised to read and understand the contents of the Prospectus/Information Memorandum and the Fund's Product Highlights Sheets ("PHS") before investing. The Prospectus/Information Memorandum and PHS are available at our nearest representative offices and investors have the right to request for a copy of the Prospectus/Information Memorandum and PHS. The Prospectus/Information Memorandum has been registered with the Securities Commission Malaysia who takes no responsibility for its contents.

You should be aware that investments in unit trust funds carry risks. An outline of the risks are contained in the Prospectus/ Information Memorandum. Unit prices and income distribution, if any, may rise or fall. Past performance of a fund is not an indicative of future performance. Please consider the fees and charges involved before investing. Units will be issued upon receipt of completed application form accompanying the Prospectus/Information Memorandum and subject to terms and conditions therein.

In no event shall Maybank AM be liable for any loss or damages howsoever arising whether in contract, tort, negligence, strict liability or any other basis, including without limitation, direct or indirect, special, incidental, consequential or punitive damages arising i) from incompleteness, inaccuracy, unreliability, unsuitability or unavailability with respect to this FFS and/or reliance thereon; or ii) from reproduction or use of the information/copyright/trademark contained in the FFS.

SC's approval or authorisation, or the registration, lodgement or submission of the Prospectus/Information Memorandum does not amount to nor indicate that the SC has recommended or endorsed the Fund or the Fund Fact Sheet.