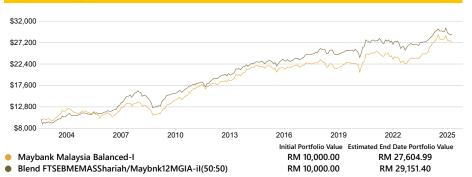
MAYBANK MALAYSIA BALANCED-I

All data as at 2025-04-30 Asset Codes: MYU0100A1482

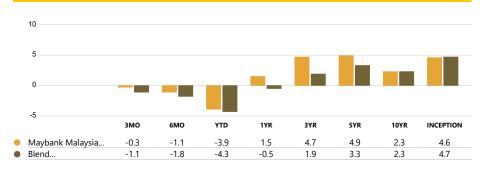
INVESTMENT OBJECTIVE AND STRATEGY

The Fund aims to attain a mix of regular income stream and possible capital growth via investments into listed Shariahcompliant equities, sukuk and other assets that are permissible under the Shariah principles. The Fund invests in an optimal mix of assets comprising of Shariah-compliant equities, sukuk and Islamic money market instruments.

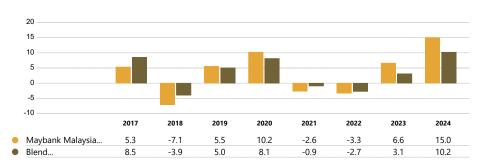
GROWTH OF \$10,000 INVESTMENT



ANNUAL COMPOUND RETURNS



CALENDAR YEAR RETURNS



ASSET ALLOCATION (%)

Fixed Income	56.12
• Equity	39.74
• Cash	1.99
Other	2.15

TOP 10 HOLDINGS (%)

TOP TO HOLDINGS (%)	
Gamuda Bhd ORD	4.13
Tenaga Nasional Bhd ORD	3.72
Gamuda Land (T12) SDN. BHD. 4.2% 11-OCT-2027	3.31
Edra Energy Sdn Bhd 5.97% 05-JAN-2028	3.16
UEM Sunrise Bhd 4.3% 16-FEB-2026	3.01
Gamuda Bhd 4.2% 20-JUN-2028	2.89
S P Setia Bhd 4.3% 23-JUN-2028	2.60
Gamuda Bhd 3.94% 26-MAR-2032	2.59
Malaysia Debt Ventures Bhd 0% 25-SEP-2025	2.53
Petroleum Sarawak Exploration & Production Sdn Bhd 4.31% 22-FEB-2028	2.18



Asset Management

FUND DETAILS Mixed Assets - Balanced Asset Type Mixed Asset MYR Bal -Lipper Classification Malaysia 2002-09-17 Inception Date Fund Base Currency Malaysian Ringgit RM 70,119,315.19 Total Net Asset Value Base Currency (All Share Classes) Share Class Currency Malaysian Ringgit Share Class Size RM 70,119,315.19 NAV (All data as RM 0.59 at 2025-04-30) Net Expense Ratio (All data as 1.34% at 2024-11-30)

Minimum Initial Investment	RM 500.00
ISIN	MYU0100A1482
Bloomberg Ticker	MAYDAIK MK Equity

LIPPER LEADERS (OVERALL)*



Highest = $5 \cdot 4 \cdot 3 \cdot 2 \cdot 1$ = Lowest

* Lipper Leaders (Overall) - All Ratings as of 2025-04-30 - Ratings for Total Return reflect funds' historical total return performance relative to peers. Ratings for Consistent Return reflect funds' historical risk-adjusted returns relative to peers. Lipper ratings for Preservation are relative, rather than absolute. Ratings for Tax Efficiency reflect funds' historical ability to postpone taxable distributions. Ratings for Expense reflect funds' expense minimization relative to peers. Lipper Leader ratings DO NOT take into account the effects of sales charges. Ratings are based on an equalweighted average of percentile ranks for each measure over 3-, 5-, and 10year periods (if applicable). For more information please see the Disclaimer Page.

FUND MANAGEMENT

Fund Management Comp	bany
Name	Maybank Asset Management Sdn Bhd
Address	Level 12, Tower C, Dataran Maybank 1 Jalan Maarof KUALA LUMPUR 59000
Telephone	+603-22977888
Website	https://www.maybank-am.com.my/
Advisor Information	N/A
External Investment Manager	Maybank Islamic Asset Management Sdn Bhd

DISCLAIMER: This document contains key information you should know about Maybank Malaysia Balanced-I. You can find more details in the fund's prospectus/information memorandum on our website https://www.maybank-am.com.my.

Before you invest in any fund, consider how the fund would work with your other investments and your tolerance for risk.

MAYBANK MALAYSIA BALANCED-I

All data as at 2025-04-30

EQUITY SECTOR BREAKDOWN (%)

Energy and Utilities	14.62
Real Estate	11.50
Industrials	9.60
Financial	6.08
Health Care and Social Work	3.46
Public Administration	2.63
Consumer Discretionary	2.18
Consumer Staples	1.99
Communications Services	1.65
Transportation and Storage	1.25
Basic Materials	1.15

INCOME DISTRIBUTION HISTORY			
Date	Gross (sen)	Yield (%)	Total yield (%)
2024-11-26	1.90	3.15	3.15
2023-11-27	0.51	0.93	0.93
2021-11-26	1.43	2.67	2.67
2020-11-24	1.45	2.56	2.56

CREDIT RATINGS AS AT 2025-04-30	
AAA	11.30 %
AA	40.42 %
A	1.87 %
P1	2.53%

DISCLAIMER:This document contains key information you should know about Maybank Malaysia Balanced-I. You can find more details in the fund's prospectus/information memorandum on our website https://www.maybank-am.com.my. Before you invest in any fund, consider how the fund would work with your other investments and your tolerance for risk.



Asset Management

MAYBANK MALAYSIA BALANCED-I

All data as at 2025-04-30



Disclosures

The yield of the distributions are calculated based on the total dividend payout/ex-distribution NAV.

A Volatility Factor (VF) has been provided by Lipper. The VF means there is a possibility for the fund in generating an upside return or downside return around this VF. The Volatility Class (VC) is assigned by Lipper based on quintile ranks of VF for qualified funds. VF is subject to monthly revision and VC will be revised every six months. The fund's portfolio may have changed since this date and there is no guarantee that the fund will continue to have the same VF or VC in the future. Presently, only funds launched in the market for at least 36 months will display the VF and its VC.

	Volatility Class	Volatility Banding
9	Very Low	$0 \leq$ Volatility Factor ≤ 4.73
	Low	4.73 < Volatility Factor ≤ 9.185
	Moderate	9.185 < Volatility Factor \leq 11.98
	High	11.98 < Volatility Factor \leq
	Very High	Volatility Factor more than 16.345

The term "Maybank AM" used herein refers to Maybank Asset Management. This Fund Fact Sheet ("FFS") is for informational purpose only. You should seek your own financial advice from a licensed adviser before investing in this Fund. Maybank AM does not make any representations or warranties of any kind express or implied, about the completeness, accuracy, reliability, suitability or availability with respect to the information contained herein.

Investors are advised to read and understand the contents of the Prospectus/Information Memorandum and the Fund's Product Highlights Sheets ("PHS") before investing. The Prospectus/Information Memorandum and PHS are available at our nearest representative offices and investors have the right to request for a copy of the Prospectus/Information Memorandum and PHS. The Prospectus/Information Memorandum has been registered with the Securities Commission Malaysia who takes no responsibility for its contents.

You should be aware that investments in unit trust funds carry risks. An outline of the risks are contained in the Prospectus/ Information Memorandum. Unit prices and income distribution, if any, may rise or fall. Past performance of a fund is not an indicative of future performance. Please consider the fees and charges involved before investing. Units will be issued upon receipt of completed application form accompanying the Prospectus/Information Memorandum and subject to terms and conditions therein.

In no event shall Maybank AM be liable for any loss or damages howsoever arising whether in contract, tort, negligence, strict liability or any other basis, including without limitation, direct or indirect, special, incidental, consequential or punitive damages arising i) from incompleteness, inaccuracy, unreliability, unsuitability or unavailability with respect to this FFS and/or reliance thereon; or ii) from reproduction or use of the information/copyright/trademark contained in the FFS.

SC's approval or authorisation, or the registration, lodgement or submission of the Prospectus/Information Memorandum does not amount to nor indicate that the SC has recommended or endorsed the Fund or the Fund Fact Sheet.