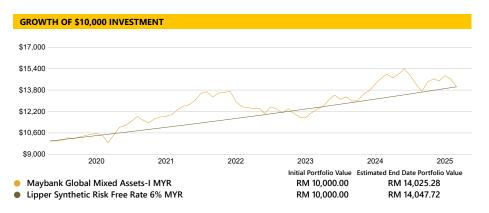
MAYBANK GLOBAL MIXED ASSETS-I MYR

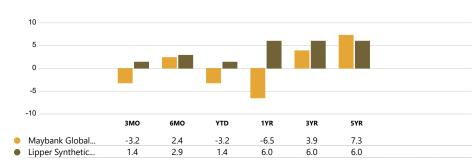
All data as at 2025-03-31 Asset Codes: MYU0100A1375

INVESTMENT OBJECTIVE AND STRATEGY

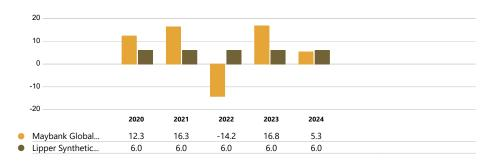
The Fund seeks to achieve a target net return of 6% per annum in USD terms over Medium to Long Term. The Fund invests, directly or indirectly, in global Shariah-compliant equities (including Shariah-compliant American Depositary Receipts and Shariah-compliant Global Depositary Receipts), global Shariah-compliant equity related securities (including Shariah-compliant warrants), global fixed and floating rate sukuk issued by governments, government agencies, supra-nationals and companies, Islamic money market instruments and Islamic deposits.



ANNUAL COMPOUND RETURNS



CALENDAR YEAR RETURNS



ASSET ALLOCATION (%)

Other

• Equity	63.05
Fixed Income	22.73
• Cash	8.51

TOP 10 HOLDINGS (%)	
Cash and Cash Equivalents	8.51
Ishares Physical Metals PLC	5.67
iShares MSCI EM Islamic UCITS ETF USD (Dist)	4.37
Microsoft Corp ORD	3.51
Apple Inc ORD	3.46
NVIDIA Corp ORD	2.96
Alphabet Inc Class A ORD	2.51
Amazon.com Inc ORD	2.31
SAP SE ORD	1.87
Visa Inc ORD	1.82

DISCLAIMER: This document contains key information you should know about Maybank Global Mixed Assets-I MYR. You can find more details in the fund's prospectus/information memorandum on our website https://www.maybank-am.com.my.

Before you invest in any fund, consider how the fund would work with your other investments and your tolerance for risk.

5.71



Asset Management

FUND DETAILS

Asset Type	Mixed Assets - Balanced
Lipper Classification	Mixed Asset USD Flex - Global
Inception Date	2019-06-17
Fund Base Currency	US Dollar
Total Net Asset Value Base Currency (All Share Classes)	\$145,673,862.67
Share Class Currency	Malaysian Ringgit
Share Class Size	RM 224,203,554.44
NAV (All data as at 2025-03-31)	RM 1.30
Net Expense Ratio (All data as at 2024-10-31)	1.88%
Minimum Initial Investment	RM 1,000.00
ISIN	MYU0100A1375
Bloomberg Ticker	MGMAIMY MK

LIPPER LEADERS (OVERALL)*





2



Highest = $5 \cdot 4 \cdot 3 \cdot 2 \cdot 1$ = Lowest

* Lipper Leaders (Overall) - All Ratings as of 2025-03-31 - Ratings for Total Return reflect funds' historical total return performance relative to peers. Ratings for Consistent Return reflect funds' historical risk-adjusted returns relative to peers. Lipper ratings for Preservation are relative, rather than absolute. Ratings for Tax Efficiency reflect funds' historical ability to postpone taxable distributions. Ratings for Expense reflect funds' expense minimization relative to peers. Lipper Leader ratings DO NOT take into account the effects of sales charges. Ratings are based on an equalweighted average of percentile ranks for each measure over 3-, 5-, and 10year periods (if applicable). For more information please see the Disclaimer Page.

FUND MANAGEMENT

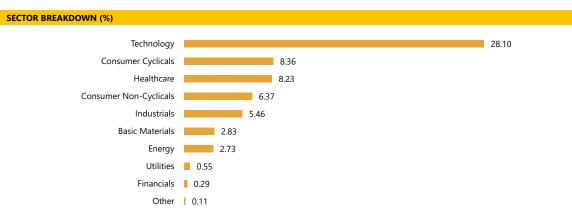
Fund Management Company	
Name	Maybank Asset Management Sdn Bhd
Address	Level 12, Tower C, Dataran Maybank 1 Jalan Maarof KUALA LUMPUR 59000
Telephone	+603-22977888
Website	https://www.maybank-am.com.my/
Advisor Information	
Investment Advisor	Schroder Investment Management (Singapore) Ltd
External Investment Manager	Maybank Islamic Asset Management Sdn Bhd

MAYBANK GLOBAL MIXED ASSETS-I MYR

All data as at 2025-03-31

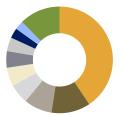


Asset Management



INCOME DISTRIBUTION HISTORY			
Date	Gross (sen)	Yield (%)	Total yield (%)
2024-10-25	0.78	0.59	0.59
2023-10-27	2.30	1.90	1.90
2021-10-27	2.00	1.56	1.56
2020-09-29	4.00	3.60	3.60

GEOGRAPHIC BREAKDOWN (%)



United States	40.61
Cayman Islands	11.83
Unidentified*	8.52
Malaysia	5.99
• Ireland	5.67
Indonesia	5.03
United Kingdom	4.19
• Switzerland	3.06
• Germany	2.68
• Other	12.41

* Securities are categorized under the "Unidentified" bucket when their country of incorporation or domicile is not clearly available.

CREDIT RATINGS AS AT 2025-03-31	
A	10.98 %
BBB	11.75 %

MAYBANK GLOBAL MIXED ASSETS-I MYR

All data as at 2025-03-31



Disclosures

The yield of the distributions are calculated based on the total dividend payout/ex-distribution NAV.

A Volatility Factor (VF) has been provided by Lipper. The VF means there is a possibility for the fund in generating an upside return or downside return around this VF. The Volatility Class (VC) is assigned by Lipper based on quintile ranks of VF for qualified funds. VF is subject to monthly revision and VC will be revised every six months. The fund's portfolio may have changed since this date and there is no guarantee that the fund will continue to have the same VF or VC in the future. Presently, only funds launched in the market for at least 36 months will display the VF and its VC.

	Volatility Class	Volatility Banding
nility 10	Very Low	$0 \leq Volatility Factor \leq 4.99$
9.49 loderate	Low	4.99 < Volatility Factor \leq 9.215
	Moderate	9.215 < Volatility Factor \leq 12.075
	High	12.075 < Volatility Factor ≤
	Very High	Volatility Factor more than 16.46

The term "Maybank AM" used herein refers to Maybank Asset Management. This Fund Fact Sheet ("FFS") is for informational purpose only. You should seek your own financial advice from a licensed adviser before investing in this Fund. Maybank AM does not make any representations or warranties of any kind express or implied, about the completeness, accuracy, reliability, suitability or availability with respect to the information contained herein.

Investors are advised to read and understand the contents of the Prospectus/Information Memorandum and the Fund's Product Highlights Sheets ("PHS") before investing. The Prospectus/Information Memorandum and PHS are available at our nearest representative offices and investors have the right to request for a copy of the Prospectus/Information Memorandum and PHS. The Prospectus/Information Memorandum has been registered with the Securities Commission Malaysia who takes no responsibility for its contents.

You should be aware that investments in unit trust funds carry risks. An outline of the risks are contained in the Prospectus/ Information Memorandum. Unit prices and income distribution, if any, may rise or fall. Past performance of a fund is not an indicative of future performance. Please consider the fees and charges involved before investing. Units will be issued upon receipt of completed application form accompanying the Prospectus/Information Memorandum and subject to terms and conditions therein.

In no event shall Maybank AM be liable for any loss or damages howsoever arising whether in contract, tort, negligence, strict liability or any other basis, including without limitation, direct or indirect, special, incidental, consequential or punitive damages arising i) from incompleteness, inaccuracy, unreliability, unsuitability or unavailability with respect to this FFS and/or reliance thereon; or ii) from reproduction or use of the information/copyright/trademark contained in the FFS.

SC's approval or authorisation, or the registration, lodgement or submission of the Prospectus/Information Memorandum does not amount to nor indicate that the SC has recommended or endorsed the Fund or the Fund Fact Sheet.