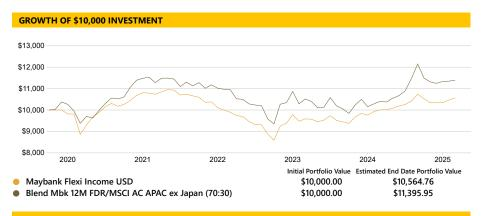
MAYBANK FLEXI INCOME USD

All data as at 2025-03-31 Asset Codes: MYU0100A1284

CALENDAR YEAR RETURNS

INVESTMENT OBJECTIVE AND STRATEGY

The Fund aims to outperform its benchmark by investing in a portfolio of fixed income securities, equities, real estate investments trusts (REITS) and/or exchange-traded funds (ETFs). The Fund will invest at least 70% of its NAV in fixed income securities and/or liquid assets and not more than 30% of its NAV in equities, REITs and/or ETFs. The Fund may employ currency and interest rate hedging strategies by utilising currency forwards to fully or partially hedge the foreign currency exposure to manage the currency risk. Furthermore, the Fund may also use futures to fully or partially hedge the interest rate risk inherent in the investment of fixed income securities.





15 10 -5 -10 -15 2020 2021 2022 2023 2024 4.9 5.0 Maybank Flexi... 6.7 -2.8 -9.6 Blend Mbk 12M.. 9.8 -1.9 -7.4 1.5 7.1





Asset Management

FUND DETAILS

. 0.115 52 1125	
Asset Type	Fixed Income
Lipper Classification	Mixed Asset USD Conservative
Inception Date	2019-11-28
Fund Base Currency	US Dollar
Total Net Asset Value Base Currency (All Share Classes)	\$7,375,333.98
Share Class Currency	US Dollar
Share Class Size	\$266,889.17
NAV (All data as at 2025-03-31)	\$0.98
Net Expense Ratio (All data as at 2024-08-31)	1.80%
Minimum Initial Investment	\$1,000.00
ISIN	MYU0100A1284
Bloomberg Ticker	MFIFUSD MK

LIPPER LEADERS (OVERALL)*



 $Highest = 5 \cdot 4 \cdot 3 \cdot 2 \cdot 1 = Lowest$

* Lipper Leaders (Overall) - All Ratings as of - Ratings for Total Return reflect funds' historical total return performance relative to peers. Ratings for Consistent Return reflect funds' historical risk-adjusted returns relative to peers. Lipper ratings for Preservation are relative, rather than absolute. Ratings for Tax Efficiency reflect funds' historical ability to postpone taxable distributions. Ratings for Expense reflect funds' expense minimization relative to peers. Lipper Leader ratings DO NOT take into account the effects of sales charges. Ratings are based on an equal-weighted average of percentile ranks for each measure over 3-, 5-, and 10year periods (if applicable). For more information please see the Disclaimer Page.

FUND MANAGEMENT

Fund Management Company

Name

Address

	1 Jalan Maarof KUALA LUMPUR 59000	
Telephone	+603-22977888	
Website	https://www.maybank-am.com.my/	
Advisor Information Investment Advisor	N/A	
External Investment Manager	Maybank Asset Management Singapore Pte Ltd	

Maybank Asset Management Sdn Bhd

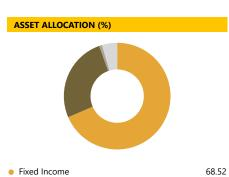
Level 12, Tower C, Dataran Maybank

MAYBANK FLEXI INCOME USD

All data as at 2025-03-31



Asset Management



26.01

0.86

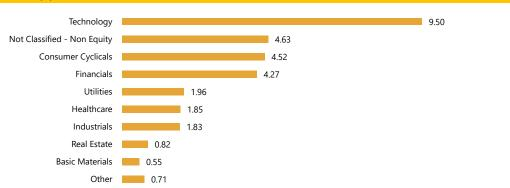
4.61

TOP 10 HOLDINGS (%)	
PETRONAS Capital Ltd 03-APR-2055	6.83
PT Freeport Indonesia 14-APR-2027	5.39
SPDR GOLD SHARES ETF	4.63
Meiji Yasuda Life Insurance Co 5.8% 11-SEP-2054	4.02
KSA Sukuk Ltd 5.25% 04-JUN-2034	3.45
ReNew Pvt Ltd 5.875% 05-MAR-2027	3.37
GACI First Investment Co 5.375% 29-JAN-2054	3.02
HSBC Holdings PLC 8%	2.85
Nippon Life Insurance Co 6.25% 13-SEP-2053	2.81
Australia and New Zealand Banking Group Ltd (London Branch) 6.75%	2.76

SECTOR BREAKDOWN (%)

Equity

CashOther



GEOGRAPHIC BREAKDOWN (%)



India	12.72
Indonesia	11.72
Japan	9.51
Malaysia	8.89
United Kingdom	8.18
Cayman Islands	6.47
China	6.40
Singapore	5.68
Unidentified*	5.46
Other	24.98

 $^{^{\}star}$ Securities are categorized under the "Unidentified" bucket when their country of incorporation or domicile is not clearly available.

CHARACTERISTICS

Average Rating

BBB

INCOME DISTI	INCOME DISTRIBUTION HISTORY		
Date	Gross (sen)	Yield (%)	Total yield (%)
2025-02-25	1.00	1.02	1.02
2024-08-27	1.90	1.94	2.25
2021-08-26	1.45	1.41	3.48

MAYBANK FLEXI INCOME USD

All data as at 2025-03-31



Asset Management

Disclosures

The yield of the distributions are calculated based on the total dividend payout/ex-distribution NAV.

A Volatility Factor (VF) has been provided by Lipper. The VF means there is a possibility for the fund in generating an upside return or downside return around this VF. The Volatility Class (VC) is assigned by Lipper based on quintile ranks of VF for qualified funds. VF is subject to monthly revision and VC will be revised every six months. The fund's portfolio may have changed since this date and there is no guarantee that the fund will continue to have the same VF or VC in the future. Presently, only funds launched in the market for at least 36 months will display the VF and its VC.



Volatility Class	Volatility Banding 0 ≤ Volatility Factor ≤ 4.99	
Very Low		
Low	4.99 < Volatility Factor ≤ 9.215	
Moderate	9.215 < Volatility Factor ≤ 12.075	
High	12.075 < Volatility Factor ≤	
Very High	Volatility Factor more than 16.46	

The term "Maybank AM" used herein refers to Maybank Asset Management. This Fund Fact Sheet ("FFS") is for informational purpose only. You should seek your own financial advice from a licensed adviser before investing in this Fund. Maybank AM does not make any representations or warranties of any kind express or implied, about the completeness, accuracy, reliability, suitability or availability with respect to the information contained herein.

Investors are advised to read and understand the contents of the Prospectus/Information Memorandum and the Fund's Product Highlights Sheets ("PHS") before investing. The Prospectus/Information Memorandum and PHS are available at our nearest representative offices and investors have the right to request for a copy of the Prospectus/Information Memorandum and PHS. The Prospectus/Information Memorandum has been registered with the Securities Commission Malaysia who takes no responsibility for its contents.

You should be aware that investments in unit trust funds carry risks. An outline of the risks are contained in the Prospectus/Information Memorandum. Unit prices and income distribution, if any, may rise or fall. Past performance of a fund is not an indicative of future performance. Please consider the fees and charges involved before investing. Units will be issued upon receipt of completed application form accompanying the Prospectus/Information Memorandum and subject to terms and conditions therein.

In no event shall Maybank AM be liable for any loss or damages howsoever arising whether in contract, tort, negligence, strict liability or any other basis, including without limitation, direct or indirect, special, incidental, consequential or punitive damages arising i) from incompleteness, inaccuracy, unreliability, unsuitability or unavailability with respect to this FFS and/or reliance thereon; or ii) from reproduction or use of the information/copyright/trademark contained in the FFS.

SC's approval or authorisation, or the registration, lodgement or submission of the Prospectus/Information Memorandum does not amount to nor indicate that the SC has recommended or endorsed the Fund or the Fund Fact Sheet.