

Maybank Asset Management Sdn. Bhd.

FUND OBJECTIVE

The MAMG Global Income-I Fund - MYR Class ("MGIIFAMYR" or "the Fund") is a feeder fund aims to maximise investment returns by investing in the target fund, the AZ Islamic - MAMG Global Sukuk ("Target Fund").

Any material changes to the investment objective of the Fund would require Unit Holders' approval.



FUND INFORMATION

Fund Category Feeder Fund (sukuk)

Fund Type

Income & growth

Launch Date 13-Mar-18

NAV Per Unit RM 1.0239

Class Size RM 41.71 million

Feeder Fund (Total Size) RM 42.34 million

Target Fund Size USD 736 million

Distribution Policy Distribution, if any, will be made from the realised income of the Fund. Distribution will be on a semiannual basis (subject to availability of income).

Initial Offer Price (IOP) RM1.0000

Sales Charge

Up to 3.00% of the NAV per unit

Redemption Charge Nil

Annual Management Fee Up to 1.00% per annum of the NAV of each Class

Annual Trustee Fee

0.02% per annum of the NAV of the Fund (subject to a minimum of RM6,000 per annum)

Min. Initial Investment RM5,000 or such other lower amount as determined by the Manager.

Min. Additional Investment RM1.000 or such other lower amount as determined by the Manager.

Cut-off time for injection / Withdrawal

4.00 p.m. on a Business Day as stated in Prospectus / Information Memorandum. Do note that times may differ from respective distributors.

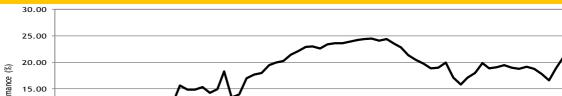
Period of payment after withdrawal

Within 9 business days

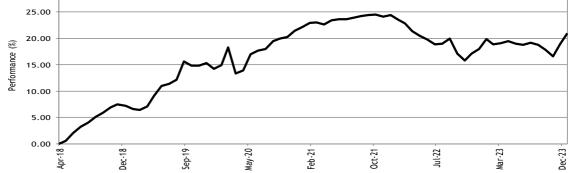
Financial Year End 31-Dec

Portfolio Yield (Target 6.40%

Portfolio Duration (Target Fund) 3.60 years



Performance Record as at 31-Dec-23



^{***} Performance record from 3 Apr 18 - 31 Dec 23, income reinvested, calculated in MYR
** Inclusive of distribution since inception (if any)

Performance (%) Return as at 31-Dec-23

MGIIFAMYR

Total Return	YTD	1 Mth	3 Mth	6 Mth	1 Yr	3 Yr	5 Yr	SI
Fund	2.46	1.74	2.67	1.77	2.46	-1.04	12.83	20.91
	Anr	Annualised Return			Calendar Year Return			
	3 Yr	5 Yr	SI	2023	2022	2021	2020	2019
Fund	-0.35	2.44	3.36	2.46	-5.15	1.83	6.95	6.61

- . .

Source: Novagni Analytics and Advisory Sdn. Bhd.

Income Distribution History

	Date	Gross (sen)	Yield (%)	Total yield (%)	
	29/03/2023	4.00	3.97	3.97	
	29/03/2022	1.60	1.50	1.50	
	2021	4.50	-	4.07	
	2020	6.50	-	5.81	
-	2019	1,80	-	1,62	

Asset Allocation (Feeder Fund) as at 31-Dec-23



Source: Maybank Asset Management Sdn. Bhd.

Source: Maybank Asset Management Sdn. Bhd.

Country Allocation (Target Fund) as at 31-Dec-23



(Target Fund) Characteristics

Top 5 Holdings (Target Fund) as at 31-Dec-23

SAUDI ELEC SUKUK 5.684% 23-11/04/2053	3.70%
TMS ISSUER SARL 5.78% 23-23/08/2032	3.60%
DP WORLD SALAA 20-31/12/2060 FRN	3.50%
ESIC SUKUK 3.939% 19-30/07/2024	3.30%
RIYAD BANK 20-25/02/2030 FRN	2.90%

Source: AZ Islamic - MAMG Global Sukuk

BBB-

Wt Avg Portfolio Rating

Source: AZ Islamic - MAMG Global Sukuk

Source: AZ Islamic - MAMG Global Sukuk

Source: Novagni Analytics and Advisory Sdn. Bhd.



Maybank Asset Management Sdn. Bhd. (199701006283)

The yield of the distributions are calculated based on the total dividend payout/ex-distribution NAV.

Based on the fund's portfolio returns as at 31 December 2023, the Volatility Factor (VF) for this fund is 3.00 and is classified as "Very Low". (Source: Lipper). "Very Low" includes funds with VF that are 0.000 and less than or equal to 4.07 (source: Lipper). The VF means there is a possibility for the fund in generating an upside return or downside return around this VF. The Volatility Class (VC) is assigned by Lipper based on quintile ranks of VF for qualified funds. VF is subject to monthly revision and VC will be revised every six months. The fund's portfolio may have changed since this date and there is no guarantee that the fund will continue to have the same VF or VC in the future. Presently, only funds launched in the market for at least 36 months will display the VF and its VC.

The term "Maybank AM" used herein refers to Maybank Asset Management. This Fund Fact Sheet ("FFS") is for informational purpose only. You should seek your own financial advice from a licensed adviser before investing in this Fund. Maybank AM does not make any representations or warranties of any kind express or implied, about the completeness, accuracy, reliability, suitability or availability with respect to the information contained herein.

Investors are advised to read and understand the contents of Replacement Prospectus dated 8 May 2023 which supercedes the Prospectus dated 13 March 2018 as amended by the First Supplementary Prospectus dated 26 June 2018, the replacement Prospectus dated 8 July 2020 and the Fund's Product Highlights Sheets ("PHS") before investing. The Prospectus and PHS are available at our nearest representative offices and investors have the right to request for a copy of the Prospectus and PHS. The Prospectus has been registered with the Securities Commission Malaysia who takes no responsibility for its contents.

You should be aware that investments in unit trust funds carry risks. An outline of the risks are contained in the Prospectus. Unit prices and income distribution, if any, may rise or fall. Past performance of a fund is not an indicative of future performance. Please consider the fees and charges involved before investing. Units will be issued upon receipt of completed application form accompanying the Prospectus and subject to terms and conditions therein.

In no event shall Maybank AM be liable for any loss or damages howsoever arising whether in contract, tort, negligence, strict liability or any other basis, including without limitation, direct or indirect, special, incidental, consequential or punitive damages arising i) from incompleteness, inaccuracy, unreliability, unsuitability or unavailability with respect to this FFS and/or reliance thereon; or ii) from reproduction or use of the information/copyright/trademark contained in the FFS.

SC's approval or authorisation, or the registration, lodgement or submission of the Prospectus/ Information Memorandum does not amount to nor indicate that the SC has recommended or endorsed the Fund or the Fund Fact Sheet.



Maybank Asset Management Sdn. Bhd.

FUND OBJECTIVE

The MAMG Global Income-I Fund - USD Class ("MGIIFBUSD" or "the Fund") is a feeder fund aims to maximise investment returns by investing in the target fund, the AZ Islamic - MAMG Global Sukuk ("Target Fund").

Any material changes to the investment objective of the Fund would require Unit Holders' approval.



FUND INFORMATION Fund Category

Feeder Fund (sukuk)

Fund Type Income & growth

Launch Date

13-Mar-18

Inception Date 8-Jul-20

NAV Per Unit

USD 1.0086

Class Size USD 0.14 million

Feeder Fund (Total Size) RM 42.34 million

Target Fund Size USD 736 million

Distribution Policy

Distribution, if any, will be made from the realised income of the Fund. Distribution will be on a semiannual basis (subject to availability of income).

Initial Offer Price (IOP) USD1.0000

Sales Charge

Up to 3.00% of the NAV per unit

Redemption Charge

Nil

Annual Management Fee

Up to 1.00% per annum of the NAV of each Class

Annual Trustee Fee

0.02% per annum of the NAV of the Fund (subject to a minimum of RM6,000 per

Min. Initial Investment

USD5,000 or such other lower amount as determined by the Manager.

Min. Additional Investment

USD1,000 or such other lower amount as determined by the Manager.

Cut-off time for injection / Withdrawal

4.00 p.m. on a Business Day as stated in Prospectus / Information Memorandum. Do note that times may differ from respective distributors.

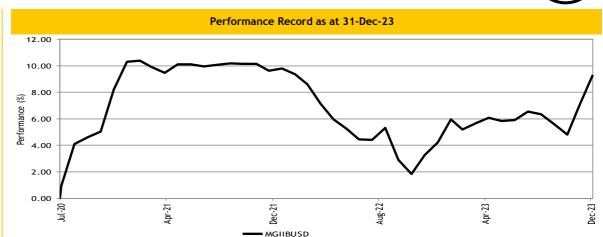
Period of payment after withdrawal

Within 9 business days

Financial Year End 31-Dec

Portfolio Yield (Target Fund) 6.40%

Portfolio Duration (Taget Fund) 3.60 years



- * Performance record from 28 July 20 31 Dec 23, income reinvested, calculated in USD
- ** Inclusive of distribution since inception (if any) Source: Novagni Analytics and Advisory Sdn. Bhd.

Performance (%) Return as at 31-Dec-23 Total Return YTD 1 Mth 3 Mth 6 Mth 3 Yr 1 Yr 5 Yr SI Fund 4.90 2.10 3.51 3.23 4.90 -0.90 9.32 **Annualised Return** Calendar Year Return 5 Yr 3 Yr SI 2023 2022 2021 2020 2019

4.90

2.63

Source: Novagni Analytics and Advisory Sdn. Bhd.

Fund

Income Distribution History

-0.30

Date	Gross (sen)	Yield (%)	Total yield (%)
28/12/2022	2.00	2.08	
27/09/2022	1.60	1.64	6.42
28/06/2022	1.00	1.00	0.42
29/03/2022	1.60	1.55	
2021	2.00	-	1.85

Source: Maybank Asset Management Sdn. Bhd.

Asset Allocation (Feeder Fund) as at 31-Dec-23

-0.47

10.31



Source: Maybank Asset Management Sdn. Bhd.

Source: AZ Islamic - MAMG Global Sukuk

-5.08

Country Allocation (Target Fund) as at 31-Dec-23



Top 5 Holdings (Target Fund) as at 31-Dec-23

3.70% SAUDI FLEC SUKUK 5,684% 23-11/04/2053 TMS ISSUER SARL 5.78% 23-23/08/2032 3.60% DP WORLD SALAA 20-31/12/2060 FRN 3.50% FSIC SLIKLIK 3 939% 19-30/07/2024 3 30% RIYAD BANK 20-25/02/2030 FRN 2.90%

Source: AZ Islamic - MAMG Global Sukuk

Source: AZ Islamic - MAMG Global Sukuk

(Target Fund) Characteristics

Wt Avg Portfolio Rating

BBB-



Maybank Asset Management Sdn. Bhd.

The yield of the distributions are calculated based on the total dividend payout/ex-distribution NAV.

Based on the fund's portfolio returns as at 31 December 2023, the Volatility Factor (VF) for this fund is 5.82 and is classified as "Low". (Source: Lipper). "Low" includes funds with VF that are above 4.07 and less than or equal to 8.355 (source: Lipper). The VF means there is a possibility for the fund in generating an upside return or downside return around this VF. The Volatility Class (VC) is assigned by Lipper based on quintile ranks of VF for qualified funds. VF is subject to monthly revision and VC will be revised every six months. The fund's portfolio may have changed since this date and there is no guarantee that the fund will continue to have the same VF or VC in the future. Presently, only funds launched in the market for at least 36 months will display the VF and its VC.

The term "Maybank AM" used herein refers to Maybank Asset Management. This Fund Fact Sheet ("FFS") is for informational purpose only. You should seek your own financial advice from a licensed adviser before investing in this Fund. Maybank AM does not make any representations or warranties of any kind express or implied, about the completeness, accuracy, reliability, suitability or availability with respect to the information contained herein.

Investors are advised to read and understand the contents of Replacement Prospectus dated 8 May 2023 which supercedes the Prospectus dated 13 March 2018 as amended by the First Supplementary Prospectus dated 26 June 2018, the replacement Prospectus dated 8 July 2020 and the Fund's Product Highlights Sheets ("PHS") before investing. The Prospectus and PHS are available at our nearest representative offices and investors have the right to request for a copy of the Prospectus and PHS. The Prospectus has been registered with the Securities Commission Malaysia who takes no responsibility for its contents.

You should be aware that investments in unit trust funds carry risks. An outline of the risks are contained in the Prospectus. Unit prices and income distribution, if any, may rise or fall. Past performance of a fund is not an indicative of future performance. Please consider the fees and charges involved before investing. Units will be issued upon receipt of completed application form accompanying the Prospectus and subject to terms and conditions therein.

In no event shall Maybank AM be liable for any loss or damages howsoever arising whether in contract, tort, negligence, strict liability or any other basis, including without limitation, direct or indirect, special, incidental, consequential or punitive damages arising i) from incompleteness, inaccuracy, unreliability, unsuitability or unavailability with respect to this FFS and/or reliance thereon; or ii) from reproduction or use of the information/copyright/trademark contained in the FFS.

SC's approval or authorisation, or the registration, lodgement or submission of the Prospectus/ Information Memorandum does not amount to nor indicate that the SC has recommended or endorsed the Fund or the Fund Fact Sheet.